



390-410W

STPXXXS - C54/Umhm



Features

High module conversion efficiency

Module efficiency up to 21.0 % achieved through advanced cell technology and manufacturing process



Suntech current sorting process

Up to 2 % power loss caused by current mismatch could be diminished by current sorting technique to maximize system power output



Excellent weak light performance

More power output in weak light condition, such as cloudy, morning and sunset



Lower operating temperature

Lower operating temperature and temperature coefficient increases the power output



Extended wind and snow load tests

Module certified to withstand extreme wind (3800 Pascal) and snow loads (6000 Pascal) *



Withstanding harsh environment

Reliable quality leads to a better sustainability even in harsh environment like desert, farm and coastline

Certifications and standards: IEC 61215, IEC 61730, conformity to CE













Trust Suntech to Deliver Reliable Performance Over Time

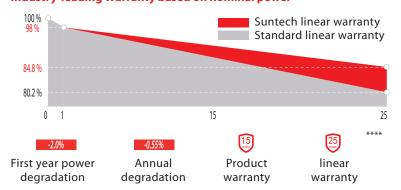
- World-class manufacturer of crystalline silicon photovoltaic modules
- Rigorous quality control meeting the highest international standards: ISO 9001, ISO 14001 and ISO17025
- Regular independently checked production process from international accredited institute/company
- Long-term reliability tests
- 2 x 100% EL inspection ensuring defect-free modules

Special Cell Design



MBB technology decreases the distance between bus bars and finger grid line which is benefit to power increase. Half-cell aims to eliminate the cell gap to increase module efficiency.

Industry-leading Warranty based on nominal power



IP68 Rated Junction Box



The Suntech IP68 rated junction box ensures an outstanding waterproof level, supports installations in all orientations and reduces stress on the cables.

Please refer to Suntech Standard Module Installation Manual for details. ** Suntech reserves the right to the final interpretation of the warranty by Munich Re **** Please refer to Suntech Product Warranty for details.



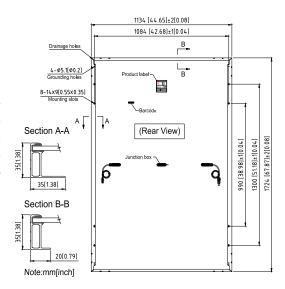
Electrical Characteristics

| STC | STPXXXS-C54/Umhm | | | | |
|---------------------------------|------------------|--------|--------|--------|--------|
| Maximum Power at STC (Pmax) | 410W | 405W | 400W | 395W | 390W |
| Optimum Operating Voltage (Vmp) | 31.59V | 31.38V | 31.18V | 30.98V | 30.76V |
| Optimum Operating Current (Imp) | 12.98A | 12.91A | 12.83A | 12.76A | 12.69A |
| Open Circuit Voltage (Voc) | 37.45V | 37.24V | 37.04V | 36.84V | 36.62V |
| Short Circuit Current (Isc) | 13.88A | 13.81A | 13.73A | 13.66A | 13.59A |
| Module Efficiency | 21.0% | 20.7% | 20.5% | 20.2% | 19.9% |
| Operating Module Temperature | -40 °C to +85 °C | | | | |
| Maximum System Voltage | 1500 V DC (IEC) | | | | |
| Maximum Series Fuse Rating | 25 A | | | | |
| Power Tolerance | 0/+5 W | | | | |

STC: Irradiance 1000 W/m², module temperature 25 °C, AM=1.5; Tolerance of Pmax is within +/- 5% and tolerances of Voc and Isc are within +/- 5%.

| NMOT | STPXXXS-C54/Umhm | | | | |
|---------------------------------|------------------|--------|--------|--------|--------|
| Maximum Power at NMOT (Pmax) | 309.6W | 306.0W | 302.3W | 298.6W | 294.9W |
| Optimum Operating Voltage (Vmp) | 29.2V | 29.0V | 28.8V | 28.6V | 28.4V |
| Optimum Operating Current (Imp) | 10.62A | 10.56A | 10.50A | 10.44A | 10.38A |
| Open Circuit Voltage (Voc) | 35.2V | 35.0V | 34.8V | 34.6V | 34.4V |
| Short Circuit Current (Isc) | 11.16A | 11.10A | 11.04A | 10.98A | 10.93A |





Temperature Characteristics

| Nominal Module Operating Temperature (NMOT) | 42 ± 2 ℃ |
|---|------------|
| Temperature Coefficient of Pmax | -0.36%/°C |
| Temperature Coefficient of Voc | -0.304%/°C |
| Temperature Coefficient of Isc | 0.050%/°C |

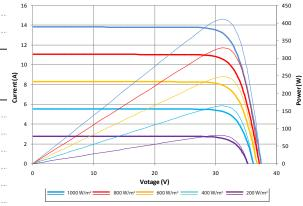
Mechanical Characteristics

| Solar Cell | Monocrystalline silicon 182 mm |
|-------------------|---|
| No. of Cells | 108 (6×18) |
| Dimensions | 1724 × 1134 × 35 mm (67.9 × 44.6 × 1.4 inches) |
| Weight | 22.1 kgs (48.7 lbs.) |
| Front Glass | 3.2 mm (0.126 inches) |
| Frame | Anodized aluminium alloy |
| Junction Box | IP68 rated (3 bypass diodes) |
| Output Cables | 4.0 mm ² , (-) 350 mm and (+) 160 mm in length Landscape: (-) 1400 mm and (+) 1400 mm in length or customized length |
| Connectors | MC4 EVO2, TL-Cable 01S |
| Fire Class Rating | C in accordance with UL 790 |

Packing Configuration

| Container | 40′ HC | | |
|--------------------------|-------------------|--|--|
| Pieces per pallet | 31 | | |
| Pallets per container | 26 | | |
| Pieces per container | 806 | | |
| Packaging box dimensions | 1755×1130×1245 mm | | |
| Packaging box weight | 735 kg | | |

Current-Voltage & Power-Voltage Curve (410S)



Dealer information



Information on how to install and operate this product is available in the installation instruction. All values indicated in this data sheet are subject to change without prior announcement. The specifications may vary slightly. All specifications are in accordance with standard EN 50380. Color differences of the modules relative to the figures as well as discolorations of/in the modules which do not impair their proper functioning are possible and do not constitute a deviation from the specification.