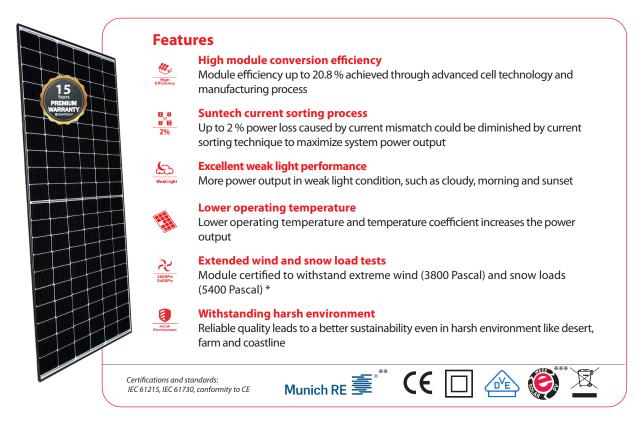




360-380 Watt

STPXXXS - B60/Wnhm



Trust Suntech to Deliver Reliable Performance Over Time

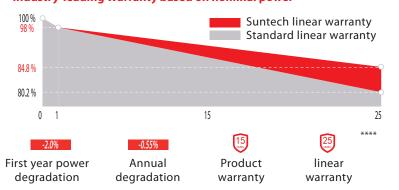
- World-class manufacturer of crystalline silicon photovoltaic modules
- Rigorous quality control meeting the highest international standards: ISO 9001, ISO 14001 and ISO17025
- Regular independently checked production process from international accredited institute/company
- Long-term reliability tests
- 2 x 100% EL inspection ensuring defect-free modules

Special Cell Design



The unique cell design leads to reduced electrodes resistance and smaller current, thus enables higher fill factor. Meanwhile, it can reduce losses of mismatch and cell wear, and increase total reflection.

Industry-leading Warranty based on nominal power



IP68 Rated Junction Box



The Suntech IP68 rated junction box ensures an outstanding waterproof level, supports installations in all orientations and reduces stress on the cables.

^{*} Please refer to Suntech Standard Module Installation Manual for details. ** Suntech reserves the right to the final interpretation of the warranty by Munich Re. ***WEEE only for EU market. **** Please refer to Suntech Product Warranty for details. made in China & Vietnam



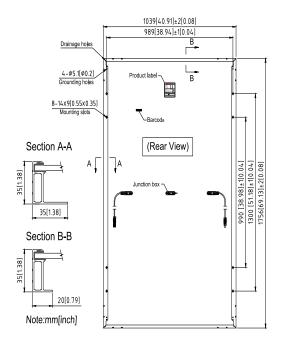
Electrical Characteristics

| STC | STPXXXS-B60/Wnhm | | | | |
|---------------------------------|------------------|--------|--------|--------|--------|
| Maximum Power at STC (Pmax) | 380W | 375W | 370W | 365W | 360W |
| Optimum Operating Voltage (Vmp) | 34.7V | 34.5V | 34.3V | 34.1V | 33.9V |
| Optimum Operating Current (Imp) | 10.96A | 10.87A | 10.79A | 10.71A | 10.62A |
| Open Circuit Voltage (Voc) | 41.3V | 41.1V | 40.9V | 40.7V | 40.5V |
| Short Circuit Current (Isc) | 11.64A | 11.57A | 11.49A | 11.42A | 11.35A |
| Module Efficiency | 20.8% | 20.6% | 20.3% | 20.0% | 19.7% |
| Operating Module Temperature | -40 °C to +85 °C | | | | |
| Maximum System Voltage | 1000 V DC (IEC) | | | | |
| Maximum Series Fuse Rating | 20 A | | | | |
| Power Tolerance | 0/+5 W | | | | |

STC: Irradiance 1000 W/m², module temperature 25 °C, AM=1.5; Tolerance of Pmax is within +/- 5% and tolerances of Voc and Isc are within +/- 5%.

| NMOT | STPXXXS-B60/Wnhm | | | | |
|---------------------------------|------------------|--------|--------|--------|--------|
| Maximum Power at NMOT (Pmax) | 286.3W | 281.9W | 278.2W | 274.3W | 270.7W |
| Optimum Operating Voltage (Vmp) | 32.2V | 32.2V | 32.0V | 31.8V | 31.6V |
| Optimum Operating Current (Imp) | 8.92A | 8.76A | 8.69A | 8.62A | 8.56A |
| Open Circuit Voltage (Voc) | 38.9V | 38.9V | 38.7V | 38.5V | 38.4V |
| Short Circuit Current (Isc) | 9.39A | 9.24A | 9.17A | 9.10A | 9.04A |





Temperature Characteristics

| Nominal Module Operating Temperature (NMOT) | 42 ± 2 °C |
|---|------------|
| Temperature Coefficient of Pmax | -0.36%/°C |
| Temperature Coefficient of Voc | -0.304%/°C |
| Temperature Coefficient of Isc | 0.050%/°C |

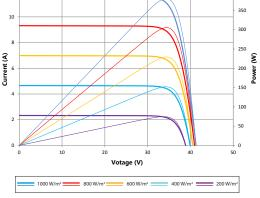
Mechanical Characteristics

| Solar Cell | Monocrystalline silicon 166 mm |
|-------------------|--|
| No. of Cells | 120 (6 × 20) |
| Dimensions | 1756 × 1039 × 35 mm (69.1 × 40.9 × 1.4 inches) |
| Weight | 20.3 kgs (44.8 lbs.) |
| Front Glass | 3.2 mm (0.13 inches) tempered glass |
| Frame | Anodized aluminium alloy |
| Junction Box | IP68 rated (3 bypass diodes) |
| Output Cables | 4.0 mm², Portrait: (-) 350 mm and (+) 160 mm in length Landscape: (-) 1300 mm and (+) 1300 mm in length or customized length |
| Connectors | Genuine MC4 , TL-Cable 01 |
| Fire Class Rating | C in accordance with UL 790 |
| | |

Packing Configuration

| Container | 20' GP | 40′ HC | |
|--------------------------|-----------------------|--------|--|
| Pieces per pallet | 31 | 31 | |
| Pallets per container | 6 | 26 | |
| Pieces per container | 186 | 806 | |
| Packaging box dimensions | 1786 × 1130 × 1203 mm | | |
| Packaging box weight | 679 kg | | |

Current-Voltage & Power-Voltage Curve (380S)



Dealer information



Information on how to install and operate this product is available in the installation instruction. All values indicated in this data sheet are subject to change without prior announcement. The specifications may vary slightly. All specifications are in accordance with standard EN 50380. Color differences of the modules relative to the figures as well as discolorations of/in the modules which do not impair their proper functioning are possible and do not constitute a deviation from the specification.