

Black Pearl Series

126-CELL HALF CUT ALL BLACK MONOCRYSTALLINE SOLAR MODULE

330-350 Watt

STPXXXS - A21/Wnhb STPXXXS - A21/Wfhb



Features



High power output

Compared to normal module, the power output can increase 5W-10W



Suntech current sorting process

System output maximized by reducing mismatch losses up to 2% with modules sorted & packaged by amperage



Excellent weak light performance

More power output in weak light condition, such as haze, cloudy, and morning



lower hot spots

Reduce the hot spots and minimize panel degradation



Extended wind and snow load tests

Module certified to withstand extreme wind (3800 Pascal) and snow loads (5400 Pascal) *



Withstanding harsh environment

Reliable quality leads to a better sustainability even in harsh environment like desert, farm and coastline

Certifications and standards: IEC 61215, IEC 61730, conformity to CE













Trust Suntech to Deliver Reliable Performance Over Time

- World-class manufacturer of crystalline silicon photovoltaic modules
- Unrivaled manufacturing capacity and world-class technology
- Rigorous quality control meeting the highest international standards: ISO 9001, ISO 14001 and ISO17025
- Regular independently checked production process from international accredited institute/company
- · Long-term reliability tests
- 2 x 100% EL inspection ensuring defect-free modules

Special Cell Design

The unique cell design leads to reduced electrodes resistance and smaller current, thus enables higher fill factor. Meanwhile, it can reduce losses of mismatch and cell wear, and increase total reflection.

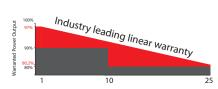




5 BB

9 BB

Industry-leading Warranty based on nominal power



- 97.5% in the first year, thereafter, for years two (2) through twenty-five (25), 0.7% maximum decrease from MODULE's nominal power output per year, ending with the 80.7% in the 25th year after the defined WARRANTY STARTING DATE.***
- 12-year product warranty
- 25-year linear performance warranty



IP68 Rated Junction Box

The Suntech IP68 rated junction box ensures an outstanding waterproof level, supports installations in all orientations and reduces stress on the cables. High reliable performance, low resistance connectors ensure maximum output for the highest energy production.

Made in China & Vietnam

^{*} Please refer to Suntech Standard Module Installation Manual for details. **WEEE only for EU market. *** Please refer to Suntech Product Warranty for details.



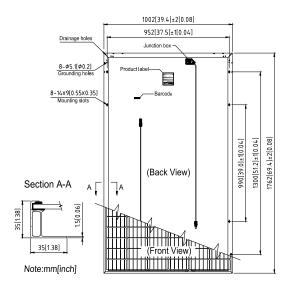
Electrical Characteristics

STC	STPXXXS-A21/Wnhb & STPXXXS-A21/Wfhb				
Maximum Power at STC (Pmax)	350 W	345 W	340 W	335 W	330 W
Optimum Operating Voltage (Vmp)	36.6 V	36.4 V	36.2 V	36.0 V	35.8 V
Optimum Operating Current (Imp)	9.57 A	9.48 A	9.40 A	9.31 A	9.22 A
Open Circuit Voltage (Voc)	42.9 V	42.7 V	42.5 V	42.3 V	42.1 V
Short Circuit Current (Isc)	10.17 A	10.08 A	10.00 A	9.91 A	9.82 A
Module Efficiency	19.8%	19.5%	19.2%	19.0%	18.7%
Operating Module Temperature	-40 °C to +85 °C				
Maximum System Voltage	1000 V DC (IEC)				
Maximum Series Fuse Rating	20 A				
Power Tolerance	0/+5 W				

STC: Irradiance 1000 W/m², module temperature 25 °C, AM=1.5; Tolerances of Pmax, Voc and Isc are all within \pm /-5%.

NMOT	STPXXXS-A21/Wnhb & STPXXXS-A21/Wfhb				
Maximum Power at NMOT (Pmax)	263.4 W	259.6 W	256.1 W	252.3 W	248.6 W
Optimum Operating Voltage (Vmp)	33.7 V	33.5 V	33.3 V	33.1 V	32.9 V
Optimum Operating Current (Imp)	7.81 A	7.74 A	7.68 A	7.61 A	7.54 A
Open Circuit Voltage (Voc)	40.2 V	40.0 V	39.9 V	39.7 V	39.5 V
Short Circuit Current (Isc)	8.21 A	8.13 A	8.07 A	8.00 A	7.92 A

NMOT: Irradiance 800 W/m², ambient temperature 20 °C, AM=1.5, wind speed 1 m/s.



Temperature Characteristics

Nominal Module Operating Temperature (NMOT)	42 ± 2 °C
Temperature Coefficient of Pmax	-0.37%/°C
Temperature Coefficient of Voc	-0.304%/°C
Temperature Coefficient of Isc	0.050%/°C

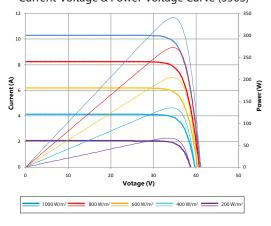
Mechanical Characteristics

Solar Cell	Monocrystalline silicon 158.75 mm
No. of Cells	126 (6 × 21)
Dimensions	1762 × 1002 × 35mm (69.4 × 39.4 × 1.4 inches)
Weight	19.8 kgs (43.65 lbs.)
Front Glass	3.2 mm (0.13 inches) tempered glass
Frame	Anodized aluminium alloy
Junction Box	IP68 rated (3 bypass diodes)
Output Cables	4.0 mm2 (0.006 inches2), symmetrical lengths (-) 1200 mm (47.2 inches) , (+) 1200 mm (47.2 inches)
Connectors	Genuine MC4, Cable01
Fire Class Rating	C in accordance with UL 790
	· · · · · · · · · · · · · · · · · · ·


Packing Configuration

Container	20'GP	40′ HC	
Pieces per pallet	30	30	
Pallets per container	6	26	
Pieces per container	180	780	
Packaging box dimensions	1808 × 1109 × 1166 mm		
Packaging box weight	621 kg		

Current-Voltage & Power-Voltage Curve (350S)



Dealer information



Information on how to install and operate this product is available in the installation instruction. All values indicated in this data sheet are subject to change without prior announcement. The specifications may vary slightly. All specifications are in accordance with standard EN 50380. Color differences of the modules relative to the figures as well as discolorations of/in the modules which do not impair their proper functioning are possible and do not constitute a deviation from the specification.