HyPro STP310S - 20/Wfb STP305S - 20/Wfb STP300S - 20/Wfb



310 Watt

MONOCRYSTALLINE SOLAR MODULE



Features



High module conversion efficiency

Module efficiency up to 18.9% achieved through advanced cell technology and manufacturing capabilities



Lower hot spots

Reduce the hot spots and minimize panel degradation



Positive tolerance

Positive tolerance of up to 5W delivers higher outputs reliablity



Suntech current sorting process

System output maximized by reducing mismatch losses up to 2% with modules sorted & packaged by amperage



Extended load tests

Module certified to withstand front side maximum static test load (5400 Pascal) and rear side maximum static test loads (3800 Pascal) *



Withstanding harsh environment

Reliable quality leads to a better sustainability even in harsh environment like desert, farm and coastline

Certifications and standards: IEC 61215, IEC 61730, conformity to CE













Trust Suntech to Deliver Reliable Performance Over Time

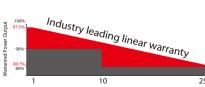
- World-class manufacturer of crystalline silicon photovoltaic modules
- Unrivaled manufacturing capacity and world-class technology
- Rigorous quality control meeting the highest international standards: ISO 9001: 2008, ISO 14001: 2004 and ISO17025: 2005
- Regular independently checked production process from international accredited institute/company
- · Long-term reliability tests
- 2 x 100% EL inspection ensuring defect-free modules



Special 5 busbar design

The unique cell design leads reduction in electrodes resistance, shading area and raise in conversion efficiency. Residual stress distribution can be more even, reducing the micro-cracks risks.

Industry-leading Warranty based on nominal power



- 97.5% in the first year, thereafter, for years two (2) through twenty-five (25), 0.7% maximum decrease from MODULE's nominal power output per year, ending with the 80.7% in the 25th year after the defined WARRANTY STARTING DATE.****
- ²⁵• 12-year product warranty
- · 25-year linear performance warranty



IP68 Rated Junction Box

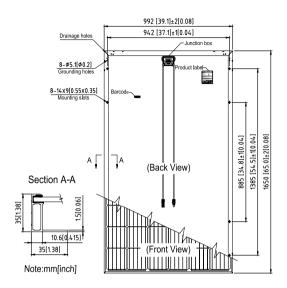
The Suntech IP68 rated junction box ensures an outstanding waterproof level, supports installations in all orientations and reduces stress on the cables. High reliable performance, low resistance connectors ensure maximum output for the highest energy production.

^{*} Please refer to Suntech Standard Module Installation Manual for details. **WEEE only for EU market.

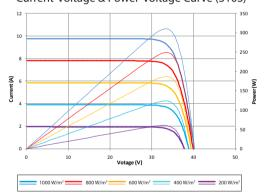
^{***} Please refer to Suntech Product Near-coast Installation Manual for details. **** Please refer to Suntech Product Warranty for details.

HyPro STP310S - 20/Wfb STP305S - 20/Wfb STP300S - 20/Wfb





Current-Voltage & Power-Voltage Curve (310S)



Dealer information



Electrical Characteristics

| STC | STP310S-20/ Wfw | STP305S-20/ Wfw | STP300S-20/ Wfw |
|---------------------------------|--------------------|--------------------|--------------------|
| Maximum Power at STC (Pmax) | 310 W | 305 W | 300 W |
| Optimum Operating Voltage (Vmp) | 33.1 V | 32.8 V | 32.5 V |
| Optimum Operating Current (Imp) | 9.37 A | 9.30 A | 9.23 A |
| Open Circuit Voltage (Voc) | 40.2 V | 39.8 V | 39.6 V |
| Short Circuit Current (Isc) | 9.87 A | 9.80 A | 9.72 A |
| Module Efficiency | 18.9% | 18.6% | 18.3% |
| Operating Module Temperature | -40 °C to +85 °C | | |
| Maximum System Voltage | 1000V DC (IEC) | | |
| Maximum Series Fuse Rating | 20 A | | |
| Power Tolerance | 0/+5 W | | |

STC: Irradiance 1000 W/m^2 , module temperature $25 \,^{\circ}\text{C}$, AM=1.5; Tolerances of Pmax, Voc and Isc are all within \pm /- 5%

| NMOT | STP310S-20/ Wfw | STP305S-20/ Wfw | STP300S-20/ Wfw |
|---------------------------------|--------------------|--------------------|--------------------|
| Maximum Power at NMOT (Pmax) | 232.6 W | 228.3 W | 225.0 W |
| Optimum Operating Voltage (Vmp) | 30.8 V | 30.5 V | 30.3 V |
| Optimum Operating Current (Imp) | 7.55 A | 7.49 A | 7.43 A |
| Open Circuit Voltage (Voc) | 37.6 V | 37.1 V | 37.0 V |
| Short Circuit Current (Isc) | 7.97 A | 7.92 A | 7.85 A |

NMOT: Irradiance 800 W/m², ambient temperature 20 °C, AM=1.5, wind speed 1 m/s;

Temperature Characteristics

| Nominal Module Operating Temperature (NMOT) | 42±2°C |
|--|------------|
| Temperature Coefficient of Pmax | -0.37 %/°C |
| Temperature Coefficient of Voc | -0.34 %/°C |
| Temperature Coefficient of Isc | 0.060 %/℃ |

Mechanical Characteristics

| Solar Cell | Monocrystalline silicon 6 inches |
|---------------|---|
| No. of Cells | 60 (6 × 10) |
| Dimensions | 1650 × 992 × 35mm (65.0 × 39.1 × 1.4 inches) |
| Weight | 18.3 kgs (40.3 lbs.) |
| Front Glass | 3.2 mm (0.13 inches) tempered glass |
| Frame | Anodized aluminium alloy |
| Junction Box | IP68 rated (3 bypass diodes) |
| Output Cables | 4.0 mm² (0.006 inches²), symmetrical lengths (-) 1000mm (39.4 inches) and (+) 1000 mm (39.4 inches) |
| Connectors | Genuine MC4 |

Packing Configuration

| Container | 20' GP | 40′ HC |
|-----------------------|--------|--------|
| Pieces per pallet | 30 | 30 |
| Pallets per container | 6 | 28 |
| Pieces per container | 180 | 840 |

Information on how to install and operate this product is available in the installation instruction. All values indicated in this data sheet are subject to change without prior announcement. The specifications may vary slightly. All specifications are in accordance with standard EN 50380. Color differences of the modules relative to the figures as well as discolorations of/in the modules which do not impair their proper functioning are possible and do not constitute a deviation from the specification.